



PROFESSIONAL TURF CARE EQUIPMENT

When only the best will do ...













MANUFACTURING **EXCELLENCE SINCE 1962**

Since 1962 the Wessex name has been synonymous with superb quality, British built machines for the agricultural and groundcare markets. Our equipment is built for demanding applications, where reliability and durability are paramount.

DEALER NETWORK

Wessex products are sold exclusively through the Wessex UK dealer and global distributor network. Our dealers have the market knowledge and experience to recommend the correct product for your application, and their in-house service and maintenance department provides a local centre for all your after service requirements.

WESSEX AFTER-SALES & SERVICE BACK-UP

At Wessex International, our care for the customer does not stop at the time of machine purchase. Our dedicated after-sales team with their wealth of experience are here to tend to your needs throughout the working life of the machine. Whether it's machine operation, advice on application, or a technical question over maintenance, we're here to help.

3 YEAR WARRANTY

All RMX rollers mowers, CRX MultiCut mowers and the FRX out-front flails are available with a 3 year manufacturers warranty. These machines come with a standard one year warranty, and a further 2 years is available at no cost by simply returning a request form at the time of machine installation. This can be downloaded via the website.













1962

In the heart of rural Hampshire, Wessex began manufacturing grass cutting and forage equipment.

1970's

Wessex were the first to manufacture a range of scaled down implements to suit the new compact tractor from Japan.

1980's

Wessex increased their focus on equipment to meet the needs of landscapers and grounds maintenance contractors.

1990's

As ATV's started to grow in popularity, Wessex produced a line-up of attachments to suit.

2003

Broadwood International was established as the distributor of quality equipment including the well-known SnowEx salt spreaders & SweepEx push brooms.

2008

Broadwood International acquired Wessex Machinery – now a leading manufacturer of professional grounds maintenance machinery.

2014

In line with the increased focus on global distribution of the Wessex ProLine product range, the company has been renamed Wessex International. This coincides with relocation to the current 50,000sqft factory in Andover, Hampshire.





CONTENTS



BENEFITS OF A PROFESSIONAL	
ROLLER MOWER	4-5

RMX RIGID-DECK ROLLER MOWERS

6
7
8
9

RMX TRI-DECK ROLLER MOWERS	10
RMX-500, 5.0m	11
RMX-560, 5.6m	12
RMX-620, 6.2m	13
RMX-680, 6.8m	14
RMX-800. 8.0m	15

CRX MULTI-CUT RIGID DECK MOWERS

CRX-150, 1.5m	16-17
CRX-180, 1.8m	16-17
CRX-240, 2.4m	16-17

CRX TRI-DECK ROLLER MOWERS

CRX-320, 3.2m 18-19

CRX MULTI-CUT TRI-DECK MOWERS

CRX-410, 4.1m	20-21
CRX-500, 5.0m	20-21

STC MULTI-FUNCTIONAL COLLECTORS

STC 120/180, Sweeper Collector	22-25
STC 120/180, Flail Collector	22-25
STC 120/180, Scarifier Collector	22-25

FRX OUT-FRONT FLAIL MOWERS

FRX-150, 1.5m	26-27
ERY-150-H 15m	26-27



















The Wessex RMX **PROLINE ROLLER MOWER** heralded a new dimension of sports and amenity turf maintenance –
A cost effective way of professional turf mowing.

No ordinary mower...

The Wessex RMX ProLine roller mower is not to be confused with a rotary topper or finishing mower. With full width rollers front and rear, precision blades and an exceptionally high blade tip speed, a premium cut quality with a professional striped effect is easily achieved.

Traditional cylinder mowers incur high costs!

Traditionally cylinder mowers were the only way to achieve a premium cut. The annual costs of cylinder regrinds, bottom blade replacements, constant bed knife adjustments and hydraulic oil filters were an accepted overhead. With the Wessex RMX ProLine roller mower, this has changed!

"IT SEEMS WESSEX HAVE THOUGHT OF IT ALL"

- SAYS HORTICULTURE WEEK MAGAZINE REPORTER

EASY SERVICING AND MAINTENANCE

The RMX roller mower range has been designed to make essential maintenance easy.



Quarter turn fixings allow quick removal of belt & covers.



Simple cutting height adjustment.

KEY FEATURES & BENEFITS

- **QUARTER TURN GUARD FIXINGS** Time saving for ease of maintenance.
- **FLOATING LINKAGE POINTS** Allows ground contours to be followed accurately.
- **FULL WIDTH ROLLERS** Follows ground contours accurately, leaving a professional striped effect on the turf.
- 5MM HEAVY PRESSED STEEL DECK Integral strength for long service life. Sand blasted and powder coated for maximum durability.
- **RIGID BELT TENSIONERS** Ensures constant power transmission. No bounce as with a spring tensioner.
- Simple cutting Height Adjustment
 Single spanner operation allows infinite cutting height variation. Greasable threads are enclosed beneath the deck to protect from debris.
- **TWIN BELT DRIVE** For maximum power transmission to cope with larger volumes of grass.
- FINAL BELT DECK DRIVE For ultimate driveline shock protection.
- **HEAVY DUTY BEVEL GEARBOX** For smooth and quiet operation
- **ROLLER SCRAPER** Keeps rollers free of debris build-up.
- **ROTOR BAFFLES** Ensure even grass distribution across the full width of the machine.
- **SINGLE BLADE BOLT FIXINGS** Are self tightening and act as shock overload protection.
- **ANTI-SCALP DISCS** Eliminate scalping and protect the turf when cutting very low.
- TWIN TAPERED ROLLER BEARINGS

 Ensure a long service life, as they are designed to withstand side-thrust when turning during mowing.
- **CAST ROLLER END CAPS** Keep maintenance costs to a minimum, as components can be replaced individually.
- FRICTION WELDED CUTTER SPINDLES

 Run in heavy cast housing for maximum durability.
- GOLDCUT BLADES Zone hardened precision blades spin at 96m/sec for premium cut quality at a fast forward speed. Blades pivot to minimise stone damage, and have an upturn to generate suction effect.





THE WESSEX BELT-DRIVEN TRANSMISSION OFFERS...



QUIETER OPERATION, LOWER FUEL CONSUMPTION, LOWER MAINTENANCE COSTS





The **RMX-180**, with a 1.8m working width is the smallest of the RMX Series roller. mowers. Requiring a tractor of only 30hp, it's compact design allows easy transport on a trailer – ideal for the contractor needing to transport the machine from site to site.



SPECIFICATIONS

Cutting width 1.8m 1.93m Overall width 467kg Approx weight **Cutting height range** 10-100mm No. of cutting spindles 30hp Power required Workrate (at 12mph) 7.4 acres/hr



SCAN TO SEE A DEMO **RMX**-180



RMX-180



Popular with councils and local authorities, the **RMX-240** with its 2.4m working width is the widest rigid roller mower which can be transported on the public highway behind a tractor.



SPECIFICATIONS

RMX-240

Cutting width 2.4m

Overall width 2.53m

Approx weight 640kg

Cutting height range 10-100mm

No. of cutting spindles 4

Power required 40hp

Workrate (at 12mph) 9.8 acres/hr







Ideal for large private estates and sports complexes where road travel is not necessary, the **RMX-300** has a working width of 3.0m and will complement tractors from 55hp upwards.



SPECIFICATIONS

RMX-300

Cutting width 3.0m Overall width 3.13m 722kg Approx weight **Cutting height range** 10-100mm No. of cutting spindles Power required 55hp Workrate (at 12mph) 12.3 acres/hr











The **RMX-180**, **RMX-240** and **RMX-300** can be front mounted, and require a tractor of only 30hp (RMX-180), 40hp (RMX-240), or 55hp (RMX-300). Optional front castering wheels are fully height adjustable and puncture proof tyres are provided. Wessex front mounted mowers are suitable for both cat 1 and 2 linkages.



SPECIFICATIONS

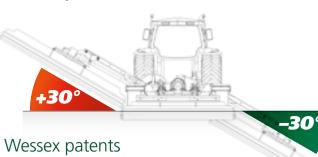
RMX-180 RMX-240 RMX-300

Cutting width	1.9m	2.4m	3.0m
Overall width	1.93m	2.53m	3.13m
Approx weight	467kg	640kg	722kg
Cutting height range	10-110mm	10-110mm	10-110mm
No. of cutting spindles	3	4	5
Power required	30hp	40hp	55hp
Workrate (at 12mph)	7.4 acres/hr	9.8 acres/hr	12.3 acres/hr





The Wessex RMX PROLINE TRI-DECK machines have set a new benchmark in high output roller mowers. Incorporating all the benefits of the popular rigid deck units into one superb machine, these mowers are the perfect choice for the council and local authority contractor.



The Wessex RMX ProLine tri-deck machines carry patents on their design which puts them in a league of their own.









KEY FEATURES & BENEFITS

WING DECKS WILL CUT BETWEEN -30° AND +30° FROM HORIZONTAL – Ideal for bank work.

REARSTEER DECK PIVOTS TO FOLLOW **DIRECTION OF TRAVEL** – Reduces side turf damage when turning.

INDEPENDENT FLOAT ON ALL DECKS Superb ground contour following.

TURF TYRES – For minimal ground compaction.

INDEPENDENT SUSPENSION – For smooth road travel.

AVAILABLE IN – 5.0m, 5.6m, 6.2m, 6.8m and 8.0m working widths.

OPTIONAL – Hydraulic brakes, spare wheel and mounting bracket, screw jack, latch actuator kit and deep skids.

REDUCED MAINTENANCE – Low operational costs, save both time and money.

PREMIUM CUT – High blade tip speed gives superb results every time.

REDUCE FUEL CONSUMPTION – Save up to 50% in fuel costs.

PROLIFT SYSTEM – Allows simple partial deck lift for crossing paths



TORO

TRANSMISSION SYSTEM

FULL POWER DRIVE TO WING DECKS WHEN OPERATING BETWEEN -30° AND +30° FROM HORIZONTAL - Perfect for bank work and undulating ground.

INDEPENDENT WING CONTROL WITH NO **ELECTRO-HYDRAULICS OR CLUTCHES –** Low maintenance.

OPERATIONAL WITH ONE OR BOTH WINGS LIFTED – Increased versatility.









The **RMX-500** with its 5m working width is the most popular Wessex roller mower with councils and local authority contractors. It requires a tractor of only 70hp, and has a work rate of 20.5 acres/hr.



SPECIFICATIONS RMX-500

Cutting width 5.0m Overall width 5.13m **Transport width** 2.3m Centre deck 1.8m Wing decks 1.8m Weight 2740kg 10-100mm **Cutting height range** No. of cutting spindles **Power required** 70hp Workrate (at 12mph) 20.5 acres/hr







With a cutting width of 5.6m the RMX-560 is very popular with councils, local authority contractors and sports clubs including polo, football, horseracing and ruby.



SPECIFICATIONS

RMX-560

Cutting width	5.6m
Overall width	5.73m
Transport width	2.53m
Centre deck	2.4m
Wing decks	1.8m
Weight	2880kg
Cutting height range	10-100mm
No. of cutting spindles	10
Power required	80hp
Workrate (at 12mph)	23.0 acres/hr











Bridging the gap between the RMX-560 and RMX-680 is the **RMX-620**. With a cutting width of 6.2m and a narrow transport width it's perfect for those who wish to use a wide area mower on a tractor from 85hp.



SPECIFICATIONS RMX-620 Cutting width 6.2m Overall width 6.33m **Transport width** 2.3m Centre deck 1.8m Wing decks 2.4m Weight 3090kg **Cutting height range** 10-100mm No. of cutting spindles 11 **Power required** 85hp+ Workrate (at 12mph) 25.5 acres/hr



SCAN
HERE TO
FIND OUT
MORE
CRX-620





Requiring a tractor of only 90hp, The **RMX-680** is a perfect machine for the council, contractor, sports complex or any other large amenity areas, thanks to its impressive workrate of 27.9 acres/hr.



SPECIFICATIONS

RMX-680

Cutting width 6.8m Overall width 6.93m 2.53m Transport width Centre deck 2.4m Wing decks 2.4m Weight 3300kg 10-100mm **Cutting height range** No. of cutting spindles 12 Power required 90hp Workrate (at 12mph) 27.9 acres/hr











The **RMX-800** with its massive 8.0m working width will cover the ground like nothing else!

It's getting bigger and better!

This superb machine will leave a premium cut quality at a stunning rate of nearly 40 acres per hour. Ideally suited to turf growers and polo pitches, or anyone who is cutting large acreage regularly and wanting a superb finish and fast!



SPECIFICATIONS RMX-800 8.0m **Cutting width** Overall width 8.13m **Transport width** 2.53m Centre deck 2.4m Wing decks 3.0m Weight 3465kg **Cutting height range** 10-100mm No. of cutting spindles 14 **Power required** 110hp Workrate (at 12mph) 38.6 acres/hr





The Wessex **PROLINE CRX SERIES** MultiCut mowers are truly at the cutting edge of turf mowing technology, offering a cut quality equal to a cylinder mower on sports turf at a fraction of the purchase price and maintenance costs.

Featuring a blade tip speed on a par with the long-proven RMX series professional roller mowers to give that same superb cut quality, the CRX decks also have incorporated the Wessex 'TornadoVent' air-flow system ensuring optimum efficiency in longer grass as well as fine turf. Another unique feature of the CRX series is the option of the 3 different wheel / roller combinations. 4 wheels give maximum manoeuvrability in confined spaces and around obstructions, whilst 2 rollers are preferred when in wide open areas.

The unique Wessex combination mower gives the best of both worlds, with castoring wheels at the front to reduce turf scuffing whilst turning, and a rear roller for the prestigious striped effect on the turf. The CRX rigid decks are also available for front mounting onto a standard cat 1, front linkage, subject to the tractors PTO speed and direction. The CRX rigid decks are available in 1.5m, 1.8m & 2.4m working widths to suit tractors from 18hp+.



KEY FEATURES & BENEFITS

ANTI-SCALP ROLLERS – Prevents scalping **TORNADO-VENTS** – Precise air-flow for premium cut and clipping dispersal

ALL SPINDLES GREASABLE ABOVE THE **DECK** – Ease of maintenance

SIMPLE BELT ADJUSTMENT – Ease of maintenance FINAL BELT DECK DRIVE - For ultimate driveline shock protection

WHEEL HEIGHT ADJUSTMENT BY GREASELESS REMOVABLE BUSHES

ROLLERS ADJUSTED BY SIMPLE SCREW-**THREAD MECHANISM** – Easy height adjustment

PUNCTURE PROOF DECK TYRES - No down time **HIGH BLADE TIP SPEED** – Premium finish at fast

forward speeds

BAFFLES AROUND BLADES – Even grass distribution **CHOICE OF WHEELS OR ROLLERS** – 3 modes. your choice



UNIQUE BENEFITS

TORNADO

Air rushes through the vents to ensure the grass is lifted for a perfect, clean cut every time





${f CRX}$ OPTIONS & MODES















AVAILABLE



The **CRX RIGID DECK MOWERS** are ideal for maintaining areas of high quality turf behind a small tractor, ie, Private estates, large gardens and sports pitches.



SPECIFICATIONS CRX-150 CRX-180 CRX-240 **Cutting width** 1.5m 1.8m 2.4m Overall width 1.66m 1.96m 2.56m **Transport width** 1.66m 1.96m 2.56m Approx weight 266kg 294kg 365kg **Cutting height range** 10-110mm 10-110mm 10-110mm No. of cutting spindles 3 3 3 Power required 18hp 20hp 25hp



SCAN HERE TO FIND OUT MORE





The Wessex **PROLINE CRX-320** is the most nimble, smooth, ground hugging Wessex machine to date.

The CRX-320 really is an exceptional mowing experience! With full width rollers front and rear and 3.2m wide, it's nothing short of a precision cut and outstanding stripe. Keeping the rollers as close as possible maximises ground contour following, with excellent floating capabilities to closely hug the undulations. The renowned CRX swing tip Gold Cut blades give you the superb cut and make for easy maintenance, while the wide-angle PTO gives you tight-turn capabilities for increased manoeuvrability.

All you need is a 35hp tractor and only one double acting spool valve, which makes it economical to operate with the simplest

machinery. Simple too is the belt tension for quick and easy maintenance and the cutting height adjustment, between 10mm and 110mm, is equally straightforward. Minimal and easy access grease points and shrouded PTO's equate to long service intervals.

The CRX-320 is made road-going with an optional highway kit for road-legal towing, so you can easily move from place to place. And with a 3-year warranty, what more could you ask for? The testimony to that is in the build quality, with 5mm steel plate decks making this mower robust and durable, and the aforementioned features that make the CRX-320 the perfect choice for maintaining your golf course or sports turf.







SCAN HERE TO FIND OUT MORE CRX-320











KEY FEATURES & BENEFITS

FULL WIDTH ROLLERS FRONT & REAR-

Precision cut and full width stripe on the turf

COMPACT ROLLER CONFIGURATION –

Maximises ground contour following

EXCELLENT FLOATING CAPABILITIES – Hugs the undulations closely

CRX SWING TIP BLADES – Superb cut and easy maintenance

WIDE ANGLE PTO – Zero turn capabilities

REQUIRES ONLY 35HP TRACTOR – Economical to operate

REQUIRES ONLY ONE DOUBLE ACTING SPOOL VALVE – Complements the simplest tractor



TURF TYRES – Minimal turf compaction

OPTIONAL HIGHWAY KIT – Allows road legal towing **FINAL BELT DECK DRIVE** – For ultimate driveline shock protection

SIMPLE BELT CHECK WITHOUT REMOVING THE GUARDS – Quick & easy maintenance

5MM STEEL PLATE DECKS - Robust & durable

PROLIFT - Allows simple partial deck lift for crossing paths

EASY CUTTING HEIGHT ADJUSTMENT – 10 - 110mm

BAFFLES AROUND BLADES – Even grass distribution

SPECIFICATIONS	CRX-320
Cutting width	3.2m
Overall width	3.35m
Transport width	2.1m
Approx weight	1,360kg
Cutting height range	10-110mm
No. of cutting spindles	9
Power required	35hp+

The Wessex **PROLINE CRX-410** and **CRX-500** are superb Tri-Deck mowers, suited to tractors from 35hp upwards. They are ideal for maintaining sports pitches, playing fields and amenity turf, as well as golf course rough and semirough. Some courses are even using them on the fairways.


The decks all float independently meaning ground contours can be followed accurately and the individual decks are all available in any of the wheel / roller combinations. The means the operator can chose whether or not to leave a striped effect on the turf. All three decks can pivot on both axis and the rear deck can twist to follow the direction of travel thanks to the patented RearSteer linkage. This reduces scuffing on the turf.

Both models have a wheel gear rated at 40kph, meaning they can be towed on the highway from site to site, and a road lighting kit is available as an option. Safety catches on all decks ensure the decks are secured in the transport mode when on the highway. The wide-angle PTO shafts allows zero-turn capability when manouvering around obstacles and the low-ground pressure tyres give minimal turf compaction in work. The ProLift option allows all three decks to be lifted clear of the ground simultaneously when turning if required for cross cutting applications.

KEY FEATURES & BENEFITS

- **ADJUSTABLE DRAWBAR** Suits all tractors
- WIDE ANGLE PTO Tight turning circle
- **DUAL AXIS PIVOT MECHANISM** Follows ground contours accurately
- **WIDE TURF TYRES** Minimal ground compaction
- **SUSPENSION** Smooth Travel
- **SAFETY CATCHES ON ALL DECKS** Security in transport
- **TORNADO VENTS** Ensures the correct airflow through the machine for maximum efficiency in longer grass areas
- **ULTIMATE SAFETY AND EXCLUSION OF DUST TO INCREASE SERVICE LIFE**
- PATENTED LINKAGE ALLOWS REARSTEER **DECK TO FOLLOW DIRECTION OF TRAVEL** Minimal turf scuffing
 - **NOT SHOWN**
 - **HIGHWAY KIT** Mud guards and rear lights **PROLIFT** – allows simple partial deck lift for crossing paths

ROTOR BAFFLES – Ensure even grass distribution across the full width of the machine.










Fast, nimble and versatile the **CRX-410** and **CRX-500** are ideal for golf course rough and semi-rough, fairways, as well as sports turf and general amenity applications.



UNIQUE BENEFITS







TIGHT TURN

SPECIFICATIONS

Cutting width Overall width Transport width Approx weight Cutting height range No. of cutting spindles Power required



PRO LIFT



CRX-410 CRX-500

10-110mm 10-110mm

5.0m

2.1m

40hp+

5.140m

1,665kg

4.1m

4.24m

2.1m

9

35hp+

1,500kg

SIMPLE CUTTING HEIGHT ADJUSTMENT



MULTI-FUNCTIONAL COLLECTORS

Available in 1.2m and 1.8m working widths, the **STC** collector is a true, allyear-round machine for the maintenance of public parks, large amenity areas, sports turf and private estates.

Whether the requirement is for a flail collector to cut and collect on an out of season wild flower meadow, a professional scarifier for use on a sports pitch, or for a sweeper collector for clearing autumn leaves from areas of parkland, the STC-120/180 is the ideal machine.



KEY FEATURES & BENEFITS

MULTIFUNCTIONAL – Use one machine for sweeping, scarifying and flail mowing.

ALL YEAR ROUND MAINTENANCE MACHINE – Reduced capital outlay.

LARGE CAPACITY HOPPER – For improved workrates.

SEMI MOUNTED TO THE TRACTOR -

High capacity machine on a small tractor, reduces running costs.

HYDRAULIC TIP – Ease of emptying.

WIDE TURF TYRES - Minimal ground compaction.

ADJUSTABLE DRAWBAR - Ideal for various size tractors.

RUNS ON ITS OWN FOUR WHEELS-Follows ground contours accurately.

SIMPLE HEIGHT ADJUSTMENT – Ease of operation.

PREMIUM POWDER-COAT PAINT **FINISH** – Maximum durability.















Mode 1

STC SWEEPER COLLECTOR

Collects autumn leaves and debris brilliantly.

When in sweeping mode, the STC is fitted with the brush rotor comprising 4 banks of hard-wearing polypropylene bristles which will lift autumn leaves, grass clippings and litter effortlessly into the hopper. The bristles, which are secured firmly into a pre-drilled strip with a wire staple, are a generous length to give a good 'flick' action ensuring that the material is thrown to the back of the hopper.



STC FLAIL COLLECTOR

Tackling long or short grass is no problem!

As a flail collector, the STC is fitted with a large diameter steel drum rotor with 4 rows of closely spaced flails, and 2 rows of draft paddles to create the suction for collecting the grass. The STC has no narrow throat as with many collectors, therefore long or short grass will be collected efficiently without blocking even in wet conditions.

Not only will the STC leave a fine finish on short turf, but is also ideal for end of season clearance of wild flower areas or golf course rough.



STC SCARIFIER COLLECTOR

Leaves sports turf at the top of it's game!

When in scarifying mode, the flail blades are replaced with 2mm verti-cutting knives for a professional scarifying operation. Ideal for sports field work or lawns, the STC scarifier will leave a clean cut through the turf at approx. 30mm centres and will collect the debris in one pass.



TO SEE A DEMO MODES AS ...










COLLECTING







Mode change

Whatever mode the STC is purchased in, the option change kits allows the machine to be simply converted to perform the other 2 functions.

OPTION CHANGE KITS

FROM	то	STC-120	STC-180
Scarifier	Flail mower (flails only)	OCK 3	OCK 10
Scarifier	Flail mower (rotor change)	OCK 6	OCK 13
Scarifier	Sweeper	OCK 5	OCK 12
Flail mower	Scarifier (flails only)	OCK 4	OCK 11
Flail mower	Scarifier (rotor change)	OCK 7	OCK 14
Flail mower	Sweeper	OCK 5	OCK 12
Sweeper	Scarifier	OCK 1	OCK 8
Sweeper	Flail mower	OCK 2	OCK 9

SPECIFICATIONS	STC-120	STC-180
Working width	1.2m	1.8m
Overall width	1.6m	2.2m
Hopper capacity	1.5m³	2.25m³
Weight (in sweeper mode)	520kg	635kg
Power required	18hp	25hp





Reduced budgets and less frequent mowing cycles mean that the local authorities require a machine that will cut and mulch lush grass without untidy swathing, as with a rotary mower. The Wessex **FRX-150/ FRX-150-H** (hydraulic version) outfront flail mowers will do just that!

KEY FEATURES & BENEFITS


- **AERODYNAMIC FLAILS** Minimum power consumption.
- FULL WIDTH ANTI-SCALP ROLLER

 No unsightly scalping.
- (3) **INTEGRAL ROLLER BEARINGS** Protected for long service life.
- **SIMPLE AND POSITIVE HEIGHT** ADJUSTMENT Ease of operation.
- **PUNCTURE PROOF TYRES** Low maintenance.
- TWIN DRIVE BELT TRANSMISSION

 Handles dense vegetation.
- FULLY GUARDED TO HSE SPECIFICATIONS

 Meets local authority requirements.
- **CONTIFLOW DECK DESIGN** Low profile deck design follows the path of the flails at a constant distance increasing the suction effect and improving mulching efficiency.
- **FLOATING LINKAGE** Excellent ground contour following and a generous lift height which is ideal for kerb clearance and trailer ramps etc.
- **WIDE OUTLET** Maximum performance in long grass.
- HARDENED STEEL STONE GUARDS
 Safety in public areas.
- RIGHT ANGLE DRIVE GEARBOX OR HYDRAULIC MOTOR Smooth and quiet operation.
- **ROTOR BEARING GUARDS** Protected for long service life.
- ADJUSTABLE SIDE SKIDS WITH REMOVABLE WEAR-SHOES

Low maintenance costs.



SPECIFICATIONS	FRX-150	FRX-150-H
Cutting width	1.5m	1.5m
Overall width	1.73m	1.73m
Weight	220kg	212kg
Cutting height range	25-100mm	25-100mm
No. of flails	34	34





WWESSEX SPARE PARTS



PROMOTIV







M ORDER YOUR WESSEX PARTS ONLINE NOW!

GO TO www.wessexintl.com/parts

TO ORDER YOURS NOW



SCAN THE CODE TO FIND **OUT MORE**





WHY SHOULD YOU TAKE THE PLUNGE?

- USUAL DISCOUNT APPLIES
 - PAY ON ACCOUNT OR VIA PAYPAL
- CHECK STOCK LEVELS
- VIEW EXPLODED DIAGRAMS
- THE WEBSITE IS OPEN 24 HOURS A DAY, 365 DAYS A YEAR

Commence of the Commence of th

- HISTORY SEE WHAT YOU ORDERED AND WHEN (PERFECT FOR RE-ORDERING)
- ORDER ONLINE NOW...



WINTER SERVICE KIT

Regular maintenance is essential to maintain optimum performance from your machine. The Winter Service kit includes GoldCut blades, fixings, drive belts and ProMotiv grease.

PROMOTIV XP2

HIGH PERFORMANCE GREASE

The Wessex ProMotiv XP2 is a high quality, general purpose grease which is recommended for the general lubrication of moving parts, i.e. height adjustment, roller bearings, PTO shaft and UJ's etc. The Wessex ProMotiv XP2 is a specially formulated lithium based grease with high speed and high temperature properties, and should be used in the RMX spindles, due to their high RPM.

MANUFACTURING EXCELLENCE SINCE 1962

SPARE PARTS

Only genuine Wessex spare parts should be used to maintain optimum performance from your Wessex machine. To minimise costly machine downtime, parts orders are dispatched daily to our professional dealer network by next-day carrier service (UK mainland), and 2 day for UK Highlands & Islands. If ordered before 1:00pm, parts will be dispatched the same day (subject to availability). Our online parts store is open 24 **hours a day. 365 days a year.** Order your parts from your mobile or computer and we'll take care of the rest.

T: 01264 345878 **E:** parts@wessexintl.com

Daa	or	cto	m	n
Deal	ш	SId		U

