

WIESSEX[®]

COUNTRYLINE EQUIPMENT

TRACTOR MOUNTED ATTACHMENTS FOR THE AGRICULTURAL, SMALLHOLDER AND EQUESTRIAN MARKETS

When only the best will do ...









Since 1962 the Wessex name has been synonymous with superb quality, British built machines for the agricultural and groundcare markets. Our equipment is built for demanding applications, where reliability and durability are paramount.

WESSEX INTERNATIONAL'S global distribution network has distributors and dealerships in many countries. Whatever Wessex product you invest in, you can be sure of support from your local dealer right through the machines lifetime, backed by Wessex International's commitment to excellent customer service.

Our friendly and knowledgeable staff are here to advise you on the best equipment for your application. We are convinced you will find our machinery beneficial to your organisation both in terms of user satisfaction and economic ownership.



CHARLES BROWNING

Managing director













1962

In the heart of rural Hampshire, Wessex began manufacturing grass cutting and forage equipment.

1970's

Wessex were the first to manufacture a range of scaled down implements to suit the new compact tractor from Japan.

1980's

Wessex increased their focus on equipment to meet the needs of landscapers and grounds maintenance contractors.

1990's

As ATVs started to grow in popularity, Wessex produced a line-up of attachments to suit.

2003

Broadwood International was established as the distributor of quality equipment including the well-known SnowEx salt spreaders & SweepEx push brooms.

2008

Broadwood International acquired Wessex Machinery – now a leading manufacturer of professional grounds maintenance machinery.



In line with the increased focus on global distribution of the Wessex product range, the company has been renamed Wessex International. This coincides with relocation to the current 50,000sqft factory in Andover, Hampshire.

CONTENTS



"FOR THE PRIVATE ESTATE, SMALLHOLDER & EQUESTRIAN MARKETS"

4

AFTER-SALES

CMT SERIES FINISHING MOWERS CMT-150, 1.5m, CMT-180, 1.8m, CMT-210, 2.10m	5
SCRUBMASTER ROTARY SLASHER SM-66, 1.7m	6
WFM SERIES FLAIL MOWERS WFM-125, 1.25m, WFM-145, 1.45m, WFM-175, 1.75m WFM-220, 2.25m	, ,
ZME VERGE & BANK MOWERS ZME-125, 1.25m, ZME-155, 1.55m	8-9
LANDMASTER ROTARY CULTIVATOR RC-120, 1.2m, RC-150, 1.5m	10
CHT HEDGE CUTTERS CHT-120, 1.2m, CHT-150, 1.5m, CHT-200, 2.0m	11
T-350-S/T-350-SI HEDGE CUTTERS T-350-S, 1.5m, T-350-SI, 1.5m	12-13
T-320-A HEDGE CUTTER T-320-A, 0.8m	14-15
T-380-D/T-430-D HEDGE CUTTERS T-380-D, 3.9m, T-430-D , 4.4m	16-17
T-500-G HEDGE CUTTER T-500-G , 5m	18-19
MTC/X COLLECTORS MTX-120, 1.2m, MTC-120, 1.2m	20

STX SERIES PADDOCK CLEANERS STX-120 1.2m, STX-180, 1.8m	21
STC SERIES COLLECTORS STC-120 1.2m, STC-180, 1.8m	22-23
HYDRAULIC TIPPING TRAILERS T-125, 1.5ton, 1.5T-LGPW, 1.5ton, 3.0T-LGPW, 3.0ton	24
MOUNTED FERTILIZER SPREADERS FS-360-P	25
TRAILED FERTILIZER SPREADER FS-270-TP	26
BENEFITS OF A BROOMEX PUSH BROOM	27
BROOMEX C-BROOM BM-150 C-MAX, BM-180 C-MAX, BM-240 C-MAX	28
BROOMEX BM PUSH BROOMS BM-150, BM-180, BM-240	30
BROOMEX BP PUSH BROOMS BP-150, BP-180, BP-240	31
BROOMEX APPLICATIONS	32-33
LS-100 HYDRAULIC LOG SPLITTER LS-100	34
SPARE PARTS & MERCHANDISE	35









AFTER-SALES & SERVICE

DEALER NETWORK



WESSEX AFTER-SALES & SERVICE BACK-UP

At Wessex International, our care for the customer does not stop at the time of machine purchase. Our dedicated after-sales team with their wealth of experience are here to tend to your needs throughout the working life of the machine. Whether it's machine operation, advice on application, or a technical question over maintenance, we're here to help.

SPARE PARTS

Only genuine Wessex spare parts should be used to maintain optimum performance from your Wessex machine. To minimise costly machine downtime, parts orders are dispatched daily to our professional dealer network by next-day carrier service (UK mainland), and 2 day for UK Highlands & Islands. If ordered before 1:00pm, parts will be dispatched the same day (subject to availability).

T: 01264 345878 **E:** parts@wessexintl.com

DEALER NETWORK

Wessex products are sold exclusively through the Wessex UK dealer and global distributor network. Our ATV dealers have the market knowledge and experience to recommend the correct product for your application, and their in-house service and maintenance department provides a local centre for all your after service requirements.

CNT series **FINISHING MOWERS**





The WESSEX CMT SERIES FINISHING **MOWERS** are an entry level range with superb build quality and great value for money. Available in 3 working widths, they are ideal for private estates and gardens.

3 overlapping rotors prevent unsightly uncut strips and the wheels are easily adjusted to the perfect cutting height. A perfect addition to any compact tractor.

SPECIFICATIONS CMT-150 CMT-180 CMT-210

Working width	1.5m
Overall width	1.63m
Cutting height range	19-110
Weight	226kg
Minimum power required	20hp
3-Point hitch type	Catego
PTO Input speed	540
Number of blades	3

1.5m	1.8m	2.10m
1.63m	1.92m	2.25m
19-110mm	19-110mm	19-110mm
226kg	251kg	300kg
20hp	25hp	30hp
Category 1	Category 1	Category 1
540	540	540
3	3	3



KEY FEATURES & BENEFITS

OVERLAPPING ROTORS – No uncut strips of grass

ADJUSTABLE LOWER LINK POINTS -Will suit any compact tractor

SIMPLE BELT ADJUSTMENT - Ease of maintenance

FLOATING TOP LINK POINT - Accurate ground contour following

SIMPLE CUTTING HEIGHT ADJUSTMENT - Ease of operation

OPTIONAL MULCHING BLADES – Lacerates clippings enhancing decomposition

ANTI-SCALP ROLLER - to reduce scalping on undulating ground

STRONG BUILD QUALITY – increasing product lifetime





WESSEX ARE STILL SUPPLYING PARTS FOR SCRUBMASTERS SOLD IN THE 1960'S!

In short, the **WESSEX SCRUBMASTER ROTARY SLASHER** is unstoppable!

Built to cope with the most arduous applications, this robust machine is ideal for controlling areas of dense vegetation and heavy scrubland ie, forestry plantations, firebreaks, rides, and gorse moorlands etc.

The massive blades will deliver over 3,000 1 ton impact cuts per minute making light work of brambles, gorse, heather and trees / saplings up to 100mm diameter. The chain cutters are recommended in areas where there are likely to be hidden rocks, boulders and tree stumps etc. The chains will thoroughly lacerate cut material, accelerating the breakdown and rotting process.

SCAN TO SEE A DEMO SCRUBMASTER



🚺 KEY FEATURES & BENEFITS

HEAVY-DUTY CONSTRUCTION – Durability MASSIVE GEARBOX – Maximum drive transmission FRICTION PLATE CLUTCH – Overload protection BLADE OR CHAIN CUTTERS ARE INTERCHANGEABLE – Varying applications

REPLACEABLE SKID SHOES – Ease of maintenance

FLOATING HEADSTOCK – Follows ground contours in rough areas

ADJUSTABLE SIDE SKIDS – Simple height adjustment

SPECIFICATIONS SM-66

Working width Overall width Blade tip speed Weight (blades & chains) Minimum power required 1.7m 1.8m 70.7 m/s 516kg blades 468kg chains 45hp

WFM SERIES FLAIL MOWERS





For control of dense vegetation, long grass and woodland rides, the **WESSEX WFM FLAIL MOWERS** are a real tough performer and are perfectly suited to the job. Hammer flails pulverise tough material while a full width adjustable rear roller maintains an even cutting height.

These machines can be used in-line or offset, and are available to suit compact tractors from 18hp. The Wessex WFM flail mower is the machine of choice for the discerning smallholder!



FOR TRACTORS FROM 18HP TO 60HP MANUAL SIDES SHIFT (WFM-125), HYDRAULIC SIDE SHIFT (WFM-145, WFM-175 & WFM-220) CENTRAL GEARBOX EQUIPPED WITH FREE WHEEL CLUTCH FULL WIDTH ADJUSTABLE REAR ROLLER CE SAFETY CERTIFIED ADJUSTABLE SIDE SKIDS CAT 1, 3-PT HITCH SUPPLIED WITH HAMMER FLAILS

SPECIFICATIONS	WFM-125 *	WFM-145	WFM-175	WFM-220
Working width	1.25m	1.45m	1.75m	2.25m
Weight	160kg	385kg	425kg	530kg
Tractor horsepower	18hp	25hp	40hp	60hp
No. of hammers	18	18	22	28
No. of belts	3	4	4	4
Side shift	Manual	Hydraulic	Hydraulic	Hydraulic

*Sub compact flail mower

ZME-125/ZME-155 OFFSET VERGE & BANK



Designed specifically for use with smaller tractors from 20hp, the **WESSEX ZME-125** and **ZME-155** are two offset verge and bank mowers, which are ideal for use with private estates, large gardens and smallholdings.

The ZME machines are highly manoeuvrable and can be used as an in-line flail mower behind the tractor, or fully offset to the right, with a cutting angle between -50 and +90 degrees of horizontal. This means that verges, banks, ditches or even the side of a low hedge can be maintained with a single machine.





IDEAL FOR COMPACT TRACTORS TOP MOUNTED GEARBOX PIVOTING ARM ON SELF-LUBE BEARING MECHANICAL BREAK-AWAY FRONT AND REAR GUARDS ADJUSTABLE REAR ROLLER INTEGRAL ROLLER BEARINGS CABLE CONTROLS -50 DEG TO + 90 DEG CUTTING ANGLE

ZME-125/ZME-155









The arms rotating pivot has a self-lubricating bearing for minimal maintenance.

Mechanical breakaway.

The rotor bearings are integral for maximum protection from damage.



The ZME comes standard with simple cable controls



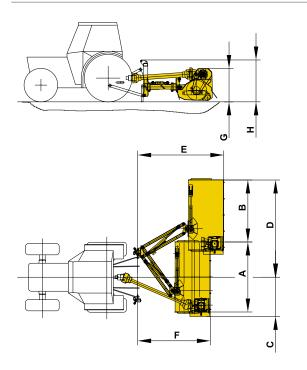
Y-pattern flails are fitted as standard.

🚺 KEY	ZME-125	ZME-155
Α	1.25m	1.55m
В	1.11m	1.12m
С	0.70m	0.70m
D	1.74m	2.04m
E	1.54m	1.54m
F	1.30m	1.30m
G	0.60m	0.60m
н	0.75m	0.75m

SPECIFICATIONS ZME-125 ZME-155

Cutting width	1.25m	1.55m
Flail head angle	+90 to -50°	+90 to -50°
Blade tip speed	45m/sec	45m/sec
Weight	232kg	261kg
Tractor horsepower	18-30hp	25-40hp
Min tractor weight	700kg	900kg
Min tractor width	1.1m	1.2m

WORKING POSITIONS







Create the perfect seed bed or vegetable garden with a **WESSEX LANDMASTER ROTARY CULTIVATOR**. Available in 1.2 and 1.5m working widths, they are ideal for nurseries and glasshouses as well as private gardens, and boast features found on much more expensive models, such as slip clutch, adjustable tailgate and adjustable side depth skids.

Coupled to a compact tractor from 20hp+, the Wessex Landmaster rotary cultivator also meets all UK guarding regulations, for peace of mind.







HEAVY CAST GEARBOX CHAIN & SPROCKET DRIVE ADJUSTABLE SIDE SKIDS ADJUSTABLE TAILGATE CE CERTIFIED AVAILABLE IN 1.2 AND 1.5M WORKING WIDTHS

SPECIFICATIONS RC-120 RC-150

Working width	1200mm	1500mm
Overall width	1340mm	1645mm
No. of blades	36	42
Weight	180kg	200kg
Minimum power required	20hp	25hp





The WESSEX CHT-120 1.2m hedge cutter is perferct for trimming small trees, hedges and pruning edges, and are ideal for compact tractors of 15hp and above. The model features a 1.2m cutter bar and comes complete with cable controls. It is powered from the tractors hydraulics.

SPECIFICATIONS	CHT-120
Cutter bar size	120cm
Vertical reach	410cm
Horizontal height	260cm
Horsepower required	15 - 40hp
Oil flow (L/min)	12
Weight	180kg
Minimum tractor weight	500kg

SCAN

TO SEE СНТ



When only the best will do...







Designed for compact tractors, the **T-350-S** and **T-350-SI** are ideal for working in confined spaces. It is extremely versatile, has a 1.5m reach, and can work on both the left and right hand side of the tractor.

The **T-350-SI** has the features and benefits of the **T-350-S**, but with the added advantage of a hydraulic tank, pump and joystick controls.



Cable controls T-350-S







REVERSIBLE, USE ON THE LEFT AND RIGHT OF THE TRACTOR

- **3 POINT LINKAGE CAT 1 AND 2**
- CABLE CONTROLS (CLASSIC) T-350-S.
- **JOYSTICK CONTROLS T-350-SI**

ARMS WITH CIRCULAR SECTION H.T.R. (HIGH TORSION RESISTANCE) FOR STRENGTH.

2X PARKING STANDS.

ACCIDENT PREVENTION PROTECTIONS ACCORDING TO EC DIRECTIVES.

CUTTER BAR WITH 32CC MOTOR

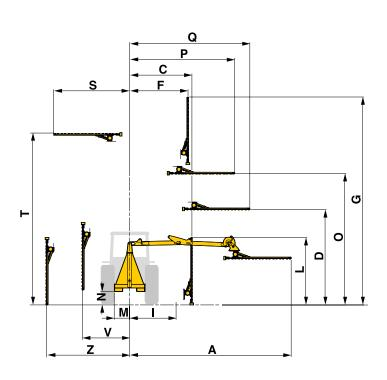
FOR COMPACT TRACTORS FROM 15HP







🚺 WORKING POSITIONS T-350-S/T-350-SI



\phantom KEY	T-350-S T-350-SI		T-350-S T-350-SI
А	3.62m	N	0.30m
С	1.40m	0	2.94m
D	2.14m	Р	2.36m
F	1.31m	Q	2.70m
G	4.66m	S	1.72m
I	1.10m	т	3.92m
L	1.52m	V	1.26m
М	0.35m	Z	2.02m

SPECIFICATIONS T-350-5 T-350-5

1.5m	1.5m
4.6m	4.6m
228°	228°
540rpm	540rpm
230kg	320kg
15-50hp	25-50hp
700kg	900kg
1m	1m
1&2	1&2
	4.6m 228° 540rpm 230kg 15-50hp 700kg 1m

T-320-A WESSEX HEDGE CUTTERS





The WESSEX T-320-A HEDGE

CUTTER is designed to suit compact tractors from 25hp.

Ideal for use on private estates, in large gardens, or on the public highways.









Cable controls T-320-A

Joystick controls T-320-AE

Y-pattern flails are fitted as standard.



FLOATING FLAIL HEAD

REVERSIBLE ROTOR

Y FLAILS

MECHANICAL BREAKAWAY

FRONT GUARD ON FLAIL HEAD

ADJUSTABLE REAR ROLLER

CHOICE OF CABLE OR MONO-LEVER ELECTRIC CONTROLS

OIL COOLER WITH THERMOSTAT

FULLY INDEPENDENT HYDRAULICS

MECHANICAL ROLL OVER PROTECTION SYSTEM

FOR USE WITH TRACTORS FROM 25HP

T-320-A WESSEX HEDGE CUTTERS







Front steel guards eliminates projectiles being thrown out

Adjustable rear roller - simple cutting height setting.

Floating head allows the machine to give an even cut over uneven ground.

Tractor stabilizers maintain rigidity on the tractor.



in work.

Optional cutter bar, ideal for use on public footpaths etc.



Mechanical breakaway.

WORKING POSITIONS T-320-A	G F C	
	A B C	AT HEAD MODEL 1.505m 0.695m 1.94m

W KEY	T-320-A	T-320-A
А	3.22m G	1.60m
В	1.84m H	2.76m
С	0.93m I	1.10m
D	2.05m M	0.62m
E	3.61m N	0.30m
F	1.10m	

SPECIFICATIONS T-320-A

Cutting width	0.8m
Number of flails	32 Y-pattern
Max horizontal reach	3.22m
Flail head angle	190°
Rotor speed	3,200rpm
Blade tip speed	48m/sec
Max motor power	29hp
Max power to the rotor	20hp
Oil tank capacity	60L
Weight	370kg
Tractor horsepower	25-40hp
Min tractor weight	900kg
Min tractor width	1.2m
Category linkage	1 & 2

T-320-A WESSEX HEDGE CUTTER 15



The **WESSEX T380D AND T430D** are two mid-range hedge cutters designed for

use within the groundcare and agricultural market sectors.

With a 3.84m and 4.33m reach respectively, the arm of the T-380-D and T-430-D is fabricated from heavy gauge circular steel tube, which offers maximum resistance to torsion stress, whilst the moulded polypropylene hydraulic oil tank is designed to significantly reduce the overall weight. A thermostatically controlled oil cooler is available as an optional extra. Both models are fitted with a 1m width cutting head, a mechanical break-away device and a choice of Y-pattern or Bootie flails.



Cable controls Mono lever electric controls





DELTA BOX FRAME – For maximum strength **CHOICE OF CABLE OR MONO-LEVER ELECTRIC CONTROLS UNIQUE ROUND, TUBULAR ARMS** – For maximum torsional strength HTR (Hight Torsion Resistant) **DROP FORGED ARM LINKAGES** FLOATING FLAIL HEAD **CHOICE OF 2 FLAIL TYPES DURABLE POLYPROPYLENE HYDRAULIC OIL TANK** FRONT & REAR HEAD PROTECTION GUARDS **MECHANICAL BREAKAWAY** FULLY INDEPENDENT HYDRAULICS **OPTIONAL OIL COOLER WITH THERMOSTAT** ADJUSTABLE ROLLER **REVERSIBLE ROTOR MECHANIC ROLL OVER PROTECTION** SYSTEM (SAB) **OIL AND PTO SHAFT OPTIONAL LIFT FLOAT**



The polypropylene oil tank is separated from the frame which allows it to be isolated from any structural stress. Fully recyclable.



Circular section of the arms H.T.R. (High Torsion Resistance).

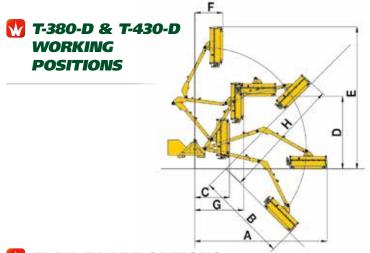
W OPTIONS





Optional lift float accumulator allows smooth operation with reduced bounce on the arm.

Oil cooler with thermostat.



🚺 FLAIL BLADE OPTIONS





🚺 KEY	T-380-1) T-430-D		T-380L) T-430-D
Α	3.9m	4.4m	G	1.5m	1.65m
В	2.5m	2.96m	н	3.44m	3.95m
С	-	-	1	1.1m	1.1m
D	3.03m	3.5m	Μ	0.7m	0.7m
E	4.3m	4.8m	Ν	0.4m	0.4m
F	0.73m	0.73m			

SPECIFICATIONS T-380-D T-430-D

Cutting width	1m	1m
Max horizontal reach	3.9m	4.4m
Flail head angle	235°	235°
Rotor speed	3000rpm	3000rpm
Blade tip speed	60m/sec	60m/sec
Max motor power	31hp	31hp
Max power to the rotor	20hp	20hp
Oil tank capacity	70L	70L
Weight	490kg	495kg
Tractor horsepower	40-60hp	50-70hp
Min tractor weight	1700kg	2000kg
Min tractor width	1.5m	1.7m
Category linkage	1&2	1&2

T-500-G WESSEX HEDGE CUTTERS



The **T-500-G** is the flagship model of the Wessex hedge cutting range. Featuring a 1.2m working width head with the option of various flail types for different applications.

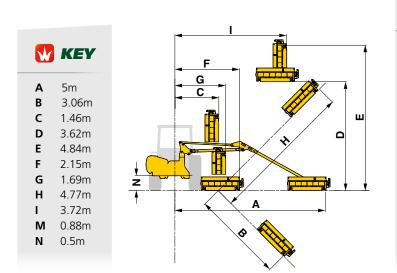
The T-500-G has a reach of 5.0m and features a parallel arm for ease of operation. The machine offers the option of cable controls or the EP-Tronic proportional control joystick for accurate manoeuvrability.



Cable controls

Electric-hydraulic proportional controls with the activation of the rotor from the console

📅 T-500-G WORKING POSITIONS




😽 KEY FEATURES & BENEFITS


FLOATING FLAIL HEAD CHOICE OF CABLE CONTROLS OR **PROPORTIONAL JOYSTICK CHOICE OF FLAIL TYPES 1-3** PARALLEL ARM **DURABLE POLYPROPYLENE HYDRAULIC OIL TANK** 90° POWER SLEW **FRONT & REAR HEAD PROTECTION GUARDS ADJUSTABLE ROLLER FULLY INDEPENDENT HYDRAULICS REVERSIBLE ROTOR (DSR) MECHANICAL ROLLOVER PROTECTION (SAB) HYDRAULIC BREAKAWAY OPTIONAL LIFT FLOAT FOR FIRST ARM OPTIONAL OIL COOLER WITH THERMOSTAT OIL AND PTO SHAFT**

SPECIFICATIONS T-500-G

Max horizontal reach5mFlail head angle235°Rotor speed3100rpmBlade tip speed60m/secMax motor power44hpMax power to the rotor34hpOil tank capacity120LWeight860kgTractor horsepower50-80hpMin tractor weight2800kgMin tractor width1.9mCategory linkage2	Cutting width	1.2m
Rotor speed3100rpmBlade tip speed60m/secMax motor power44hpMax power to the rotor34hpOil tank capacity120LWeight860kgTractor horsepower50-80hpMin tractor weight2800kgMin tractor width1.9m	Max horizontal reach	5m
Blade tip speed60m/secMax motor power44hpMax power to the rotor34hpOil tank capacity120LWeight860kgTractor horsepower50-80hpMin tractor weight2800kgMin tractor width1.9m	Flail head angle	235°
Max motor power44hpMax power to the rotor34hpOil tank capacity120LWeight860kgTractor horsepower50-80hpMin tractor weight2800kgMin tractor width1.9m	Rotor speed	3100rpm
Max power to the rotor34hpOil tank capacity120LWeight860kgTractor horsepower50-80hpMin tractor weight2800kgMin tractor width1.9m	Blade tip speed	60m/sec
Oil tank capacity120LWeight860kgTractor horsepower50-80hpMin tractor weight2800kgMin tractor width1.9m	Max motor power	44hp
Weight860kgTractor horsepower50-80hpMin tractor weight2800kgMin tractor width1.9m	Max power to the rotor	34hp
Tractor horsepower50-80hpMin tractor weight2800kgMin tractor width1.9m	Oil tank capacity	120L
Min tractor weight2800kgMin tractor width1.9m	Weight	860kg
Min tractor width 1.9m	Tractor horsepower	50-80hp
	Min tractor weight	2800kg
Category linkage 2	Min tractor width	1.9m
	Category linkage	2

🚺 FLAIL BLADE OPTIONS





The dynamically balanced rotor has the blades situated in a spiral pattern for smooth operation.

SCAN TO SEE T-500-G HEDGE CUTTER

S74 BTT

WESSEN



When only the best will do...

MTC/X TRAILED COLLECTORS





The WESSEX MTC/MTX TRAILED

COLLECTORS are available as a sweeper collector or a paddock cleaner in both PTO or engine driven versions for use behind a small tractor an ATV or UTV.

As a sweeper collector, the machine is fitted with supple bristles for turfcare applications. Grass clippings, autumn leaves and other debris will be flicked effortlessly into the hopper without damaging fine turf. The paddock cleaner version is fitted with a row of sprung steel tines in front of the rotor which loosens stubborn muck. The rotor is fitted with a heavy-duty bristle for maximum efficiency in a paddock environment. When full, the hopper is rolled over by means of a hand-operated winch to leave a clean discharge onto the ground.





SPECIFICATIONS DUNG BEETLE

Working width Overall width Hopper capacity Weight 1.2m 1.85m 0.7m³ (approx.) 317kg

STX series **PADDOCK CLEANERS**



DOMESTIC AND COMMERCIAL HORSE OWNERS NEED TO KEEP PADDOCKS CLEAN, TIDY AND FREE OF DROPPINGS TO MAINTAIN A HEALTHY ENVIRONMENT FOR HORSES.

With the **STX PADDOCK CLEANERS** in 1.2m or 1.8m widths, the chore of collecting horse muck is turned into a pleasure.

The strong and simple sweeping action of this machine will collect horse droppings, twigs and other debris into the hopper whilst the grass benefits from the regular grooming action of the bristles – an advantage not gained from vacuum machines. A powerful hydraulic ram tips debris from the hopper at a height of 1.3m into a low trailer or heap on the ground.



HARD WEARING POLYPROPYLENE BRISTLES – Clean sweep every time.

BRUSHES EASILY REPLACEABLE – Ease of maintenance

GROOM THE PADDOCK AS YOU SWEEP – Generate new fresh grass

HYDRAULIC TIP - Clean discharge



NO MUCK, NO WORMS HEALTHY HORSES





SPECIFICATIONS STX-120 STX-180

Working width Overall width	1.2m 1.6m	1.8m 2.2m
Hopper capacity	1.5m ³	2.25m ³
Tipping height	1.3m	1.3m
Weight	530kg	645kg
Minimum power required	18hp	25hp





Mode 1

STC SWEEPER COLLECTOR Collects autumn leaves and debris brilliantly.

When in sweeping mode, the STC is fitted with the brush rotor comprising 4 banks of hard-wearing polypropylene bristles which will lift autumn leaves, grass clippings and litter effortlessly into the hopper. The bristles, which are secured firmly into a pre-drilled strip with a wire staple, are a generous length to give a good 'flick' action ensuring that the material is thrown to the back of the hopper.

Mode 2

STC FLAIL COLLECTOR

Tackling long or short grass is no problem!

As a flail collector, the STC is fitted with a large diameter steel drum rotor with 4 rows of closely spaced flails, and 2 rows of draft paddles to create the suction for collecting the grass. The STC has no narrow throat as with many collectors, therefore long or short grass will be collected efficiently without blocking even in wet conditions.

Not only will the STC leave a fine finish on short turf, but is also ideal for end of season clearance of wild flower areas or golf course rough.

Mode 3

STC SCARIFIER COLLECTOR Leaves sports turf at the top of it's game!

When in scarifying mode, the flail blades are replaced with 2mm verti-cutting knives for a professional scarifying operation. Ideal for sports field work or lawns, the STC scarifier will leave a clean cut through the turf at approx. 30mm centres and will collect the debris in one pass.









Mode change

Whatever mode the STC is purchased in, the option change kits allows the machine to be simply converted to perform the other 2 functions.

🚺 OPTION CHANGE KITS

FROM	то	STC-120	STC-180
Scarifier	Flail mower (flails only)	OCK 3	OCK 10
Scarifier	Flail mower (rotor change)	OCK 6	OCK 13
Scarifier	Sweeper	OCK 5	OCK 12
Flail mower	Scarifier (flails only)	OCK 4	OCK 11
Flail mower	Scarifier (rotor change)	OCK 7	OCK 14
Flail mower	Sweeper	OCK 5 OCK 1	OCK 12 OCK 8
Sweeper Sweeper	Flail mower	OCK 1 OCK 2	OCK 9

SPECIFICATIONS STC-120 STC-180

Working width	1.2m	1.8m
Overall width	1.6m	2.2m
Hopper capacity	1.5m³	2.25m ³
Weight (in sweeper mode)	520kg	635kg
Power required	18hp	25hp



STC SCARIFIER COLLECTOR

Mode 1

STC SWEEPER COLLECTOR

MANUFACTUI

कि ता मा 🗈





WESSEX HYDRAULIC TIPPING

TRAILERS are available in 3 sizes; 1.25ton, 1.5 ton & 3 ton gross weights. Aimed at the private estate, hobby farmer, groundscare & golf course applications, these popular trailers are ideal for hauling a variety of materials.

The optional weld-mesh extension sides are available on all models and will increase the carrying capacity when transporting bulky materials i.e. grass clippings and leaves etc.

KEY FEATURES & BENEFITS

ALL-STEEL CONSTRUCTION – Durability REMOVABLE SIDES – Versatility HINGED TAILGATE – Ease of emptying TURF TYRES – Minimal turf compaction OPTIONAL EXTENSION SIDES – Increased carrying capacity OPTIONAL LIGHTING KIT – Be seen in the dark!



SPECIFICATIONS T-125 1.5T-LGPW

Bed length	1.9m	2.1m
Bed width	1.1m	1.2m
Overall length	2.7m	3.14m
Side height	0.35m	0.38m
Bed height	0.6m	0.65m
Weight capacity	1.25 ton gro	oss 1.5 ton gross
Tyre size	20x8x10	23x10.5x12
Trailer weight	273.5kg	342.5kg
	3.0T-LGP	w
	J.07-LOP	
Bed length	2.5m	-
Bed length Bed width		-
•	2.5m	
Bed width	2.5m 1.5m	
Bed width Overall length	2.5m 1.5m 3.55m	
Bed width Overall length Side height	2.5m 1.5m 3.55m 0.39m	
Bed width Overall length Side height Bed height	2.5m 1.5m 3.55m 0.39m 0.7m	
Bed width Overall length Side height Bed height Weight capacity	2.5m 1.5m 3.55m 0.39m 0.7m 3.0 ton gros	



The **WESSEX FS-360-P** is a mounted spreader with a polypropylene non-corrosive hopper, and it's an excellent addition to any fleet of groundcare equipment. Built to provide an economical yet extremely effective means of spreading fertiliser, seed, lime or dry salt this 360 litre capacity spreader simply connect to the tractor's 3 point hitch and PTO.

SPECIFICATIONS

FS-360-P

Hopper Capacity Hopper Capacity kilos Height Weight Spread width 360 litres 466 kilos 1.13m 63kg Up to 14m

🚺 KEY FEATURES & BENEFITS

360 LITRE CAPACITIES – A machine for every application

STAINLESS STEEL DISC – Resistance against corrosion

ADJUSTABLE FINS – Alter spread pattern

OPTIONAL WINTER KIT – Ideal for winter maintenance applications (See page 15)

WILL SPREAD A WIDE VARIETY OF MATERIALS

FS-270-TP spreader





The Wessex **TRAILED SPREADERS** are ideal for use behind ATV's and UTV's.

Available with a 270 litre poly hopper, this popular spreader will spread granular or powdered fertilisers or grass seed in a turf care application, game feed on estate or even dry granular salt for winter maintenance.

The salt spreader version includes the following additional features:

SPREAD LIMITER – Typically used in winter maintenance applications for spreading salt on pathways, the spread limiter restricts the application width to approximately 1.5m.

EXTENDED AGITATOR – Keeps material moving within the hopper.

FILTERING GRID – Breaks up lumps of salt before entering the hopper.

Filtering grid

SPECIFICATIONS FS-270-TP

поррег Сарасну	
(granular, fertiliser)	
Height	
Weight	
Spread width	

270 litres 345 kilos 1.43m 84kg Up to 14m





sweep up to 450 miles before changing the bristles!

The unique modular brush system that is extremely efficient and economical for all commercial sweeping!

TACKLES BULKY MATERIALS
WILL 'SQUEEGEE' WET SURFACES
GENERATES MINIMAL DUST
IS HIGHLY DURABLE
SUPERB QUALITY
IS THE EFFICIENT SWEEPING SOLUTION
THE ORIGINAL AND THE BEST!

Why BroomEx?

DO YOU WANT TO KEEP THE PREMISES TIDY? CONCERNED ABOUT HEALTH & SAFETY? DO YOU HAVE LIMITED FREE TIME?

From building sites to farmyards the versatile BroomEx sweeper system saves time and money. With no moving parts to increase the danger of flying debris, BroomEx is safe and maintenance-free.

Attach a BroomEx brush quickly and simply to your host vehicle and off your go! A wide range of hitches enables BroomEx to be attached to compact and large tractors, telehandlers, forklifts, loaders and skidsteers.

KEY FEATURES & BENEFITS

SWEEP UP TO 450 MILES BEFORE CHANGING THE BRISTLES – Save time and money

A WIDE RANGE AVAILABLE – A push broom to suit any sweeping application

UNIQUE PATENTED FEATURES – A superior sweeping performance

A WIDE RANGE OF HITCHES – Mount the BroomEx to the machine of your choice

NO MAINTENANCE REQUIRED - Zero downtime

4MM HOOD THAT HAS BEEN SHOTBLASTED, UNDERCOATED AND POWDERCOATED – Extremely robust

HARD WEARING POLY BRISTLES - Longevity

NO STORAGE STAND REQUIRED – Simple storage for when not in use

OPTIONAL MAGNETIC BARS – No more punctures or injured livestock

CHANGE THE BRISTLES WITH EASE





11 ROWS OF BRISTLES Working widths: 2.4m, 1.8 and 1.5m



11 ROWS OF BRISTLES Working widths: 2.4m, 1.8 and 1.5m



8 ROWS OF BRISTLES Working widths: 2.4m, 1.8m, 1.5m

PLUS...

NO PROBLEM

~

NO MOVING PARTS NO BELTS OF CHAINS NO MOTOR NO DOWNTIME



The innovative **BROOMEX 'C-MAX'** combines the well-known **BROOMEX** concept of a heavy duty push broom together with the patented side retainers, which will hold bulk volumes of material in front of the brush without spillage.

The end brushes are carefully twisted to pull material away from a curb or wall and into the main path of the broom. This ensures a clean sweep right into those awkward corners without the danger of the hood damaging the wall. Sweeping times will be reduced even further, as those frustrating spill lines will be eliminated with the new BroomEx 'C-Max'.

W SPECIFICATIONS				
	BM-150 C-MAX	BM-180 C-MAX	ВМ-240 С-МАХ	
Width	1.5m	1.8m	2.4m	
Brush rows	11	11	11	
Weight	117.5kg	132.5kg	166.5kg	
Bristle height	280mm	280mm	280mm	

WESSEX COUNTRYLINE RANGE

🚺 KEY FEATURES & BENEFITS

PATENTED TWISTED END BRUSHES – Sweep close to a wall and push debris in path of broom

ELIMINATES END SPILLAGE – 65% faster than a standard push broom

WILL MOVE BULK VOLUMES OF MATERIAL – Minimise your sweeping time

AVAILABLE IN 1.5M, 1.8M AND 2.4M WIDTHS – Versatile

FITTED WITH EDGE MARKER KIT AS STANDARD – Broom edge clearly visible from the cab

The push broom with a twist - Up to 65% faster than a standard push broom

















BROOMEX BM PUSH BROOMS have

11 rows of bristles for maximum sweeping power in demanding applications. Ideal for use with full sized tractors and telehandlers.

Hitch options include fork sleeve hitch, three-point tractor hitch or custom hitches to suit any type of materials handler, loader or skidsteer. Available in 1.5m, 1.8m widths and 2.4m widths.

SCAN TO SEE A DEMO BM PUSH BROOMS

Save up to 98% on labour time!

SPECIFICATIONS

BIM-120	BINI-180	BINI-240
1.5m	1.8m	2.4m
11	11	11
94kg	109kg	143kg
280mm	280mm	280mm
	1.5m 11 94kg	11 11 94kg 109kg





BP 3 point linkage hitch

5 men sweeping for 1 hour or 1 man sweeping for 5 minutes.

* COMPARISON BETWEEN USING MANUAL YARD BROOMS Vs A BROOMEX

68

SS-L

BROOMEX BP with 8 rows of bristles, is ideal for counter-balance fork trucks and compact tractors.

An integral fork hitch is standard, however three-point or skidsteer hitches may be specified as options. Available in 1.5m and 1.8m widths.

SCAN TO SEE A DEMO BP PUSH BROOMS

2





and Barrow

SPECIFICATIONS BP-150 BP-180

Width	1.5m	1.8m	2.4m
Brush rows	8	8	8
Weight	67kg	79kg	116kg
Bristle height	280mm	280mm	280mm

BP-240





SNOW CLEARANCE



W BUILDERS MERCHANTS



😡 GARDEN **CENTRES**







SAW MILLS



GOLF COURSES



W LIVESTOCK YARDS







CONCRETE **PLANTS**



🚺 CONSTRUCTION SITES



🚺 GRAIN STORES



🚺 LANDSCAPE MAINTENANCE



COMPOSTING FACILITIES



WAREHOUSE & DISTRIBUTION SITES



W RECYCLING CENTRES

When only the best will do...









The WESSEX LS100 LOGSPLITTER

turns a chore into an enjoyable task! With up to 10 ton of splitting force* at its disposal, the LS100 will effortlessly crack logs up to 18"/ 450mm in height.

A floor-level platform means loading logs onto the splitter is safe and easy, whilst two-handed operation keeps the operator protected.





POWERFUL 10 TON SPLITTING FORCE – Crack the toughest logs!

2 HAND CONTROL – Meets HSE requirements

SIMPLISTIC DESIGN - Easy to use

* depending on tractor's hydraulic system

SPECIFICATIONS LS-100

Weight Height Width Depth Linkage Pipe fittings Minimum power required

65kg 1450mm 850mm 590mm Cat 1 ½ inch quick release probes 30hp+

WESSEX SPARE PARTS

OPTIONAL EXTRAS

ORDER YOUR WESSEX PARTS ONLINE NOW!

GO TO www.wessexintl.com/parts

TO ORDER YOURS NOW



WHY SHOULD YOU TAKE THE PLUNGE?

- 🧹 USUAL DISCOUNT APPLIES
- 🥑 PAY ON ACCOUNT OR VIA PAYPAL
- 🧹 CHECK STOCK LEVELS
- VIEW EXPLODED DIAGRAMS
- THE WEBSITE IS OPEN 24 HOURS A DAY, 365 DAYS A YEAR
- HISTORY SEE WHAT YOU ORDERED AND WHEN (PERFECT FOR RE-ORDERING)
 - ORDER ONLINE NOW..

MERCHANDISE CALL US TO PLACE AN ORDER ON 01264 345870



BASEBALL CAP

One size fits all



Available in; 36 - 50 inch chest



GILLET

Available in; S, M, L, XL, XXL, XXXL





Available in; S, M, L, XL





400ml capacity mug





Available in; S, M, L, XL, XXL



WESSEX INTERNATIONAL Charlton House, Caxton Close, East Portway Ind. Est., Andover, Hampshire, SP10 3QN T: 01264 345870 F: 01264 345880 E: sales@wessexintl.com www.wessexintl.com Follow us on:

L507. © Wessex International 2019. E&OE. Specifications may change without notice. Wessex International is a trading name of Wessex International Machinery.

V

